Quat Test Strips

How to test sanitiser solution (buckets / sinks) **WHEN:** Daily



KFC Sanitising Test Strips

Quat Test Strips

These should be used daily to check that the sanitiser solution is being dispensed at the correct dilution.

Step 1

• Take a piece of test strip.



Step 2


 Dip the test strip into the solution to be tested, which includes sanitiser sink of the 3-compartment sink and the buckets with sanitiser solution, avoiding the foam, for 1-2 seconds.



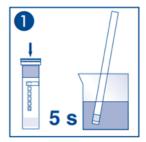
- A new test strip should be used for each solution which is tested.
 - DO NOT use the same test strip for all solutions.


Step 3

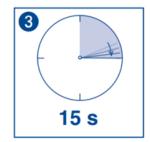
- Check the colour of the test strip against the colour chart on the tube and make sure it is 250 ppm which is the correct dosage.
- If the solution is less or more than 250 ppm re-check before calling service to check the equipment.

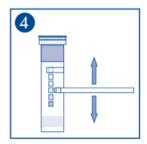


 ALWAYS check the concentration of sanitizer solution in the buckets and 3rd sink when you prepare the solution and before rush hour.









KLINETE

